

Tools Recommended

І ТОО А В В И АИТ DOUBT, COUSULT A QUALIFIED CONTRACTOR

Periodically check all nuts and bolts are tight.

standard wall. TESCO accept no responsibility for any damage or loss caused by installing this product in a sub void of any services (eg gas, electricity, water etc).

It is the responsibility of the installer to ensure that the mounting wall is of a suitable standard and ensure the product is correctly installed.

This product is sold as a home DIY product and as such, it is the responsibility of the installer to personal injury.

This product is intended for indoor use only. Use of this product outdoors could lead to failure and specification of your TV.

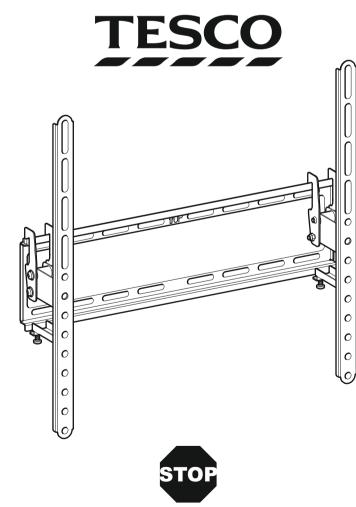
You will not need all these parts, so expect there to be some left over depending upon the

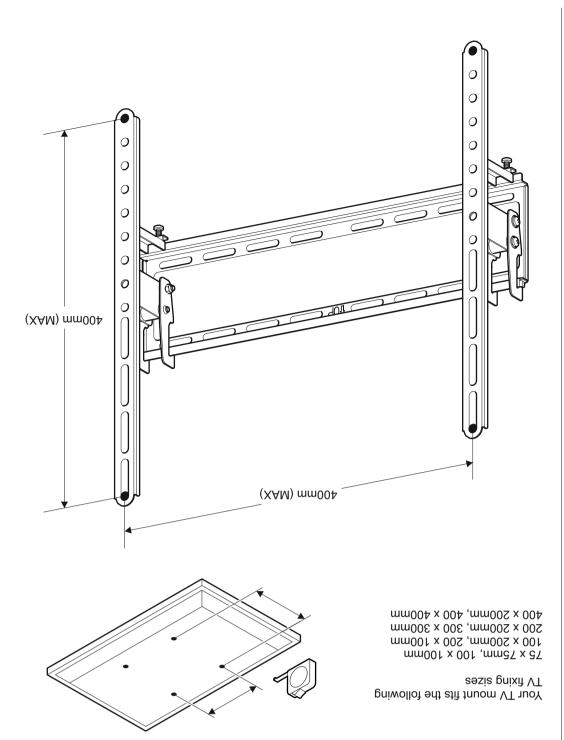
Contents may vary from photography/ Illustrations.

Retain all packaging in case the bracket needs to be returned.

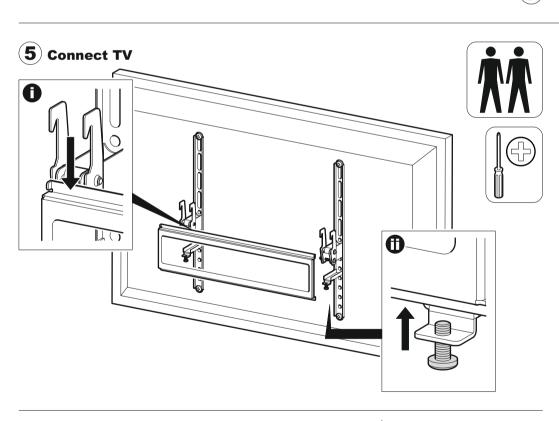


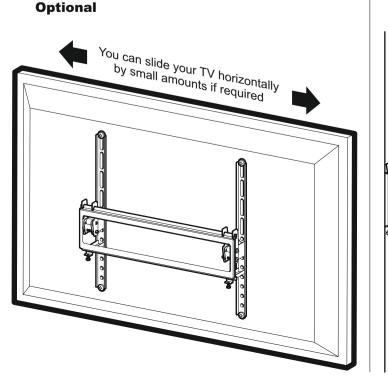


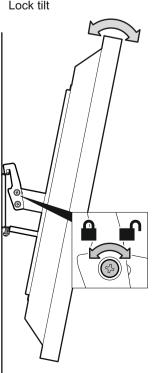




selon gnixit VT ent enuseeM ($m{h}$







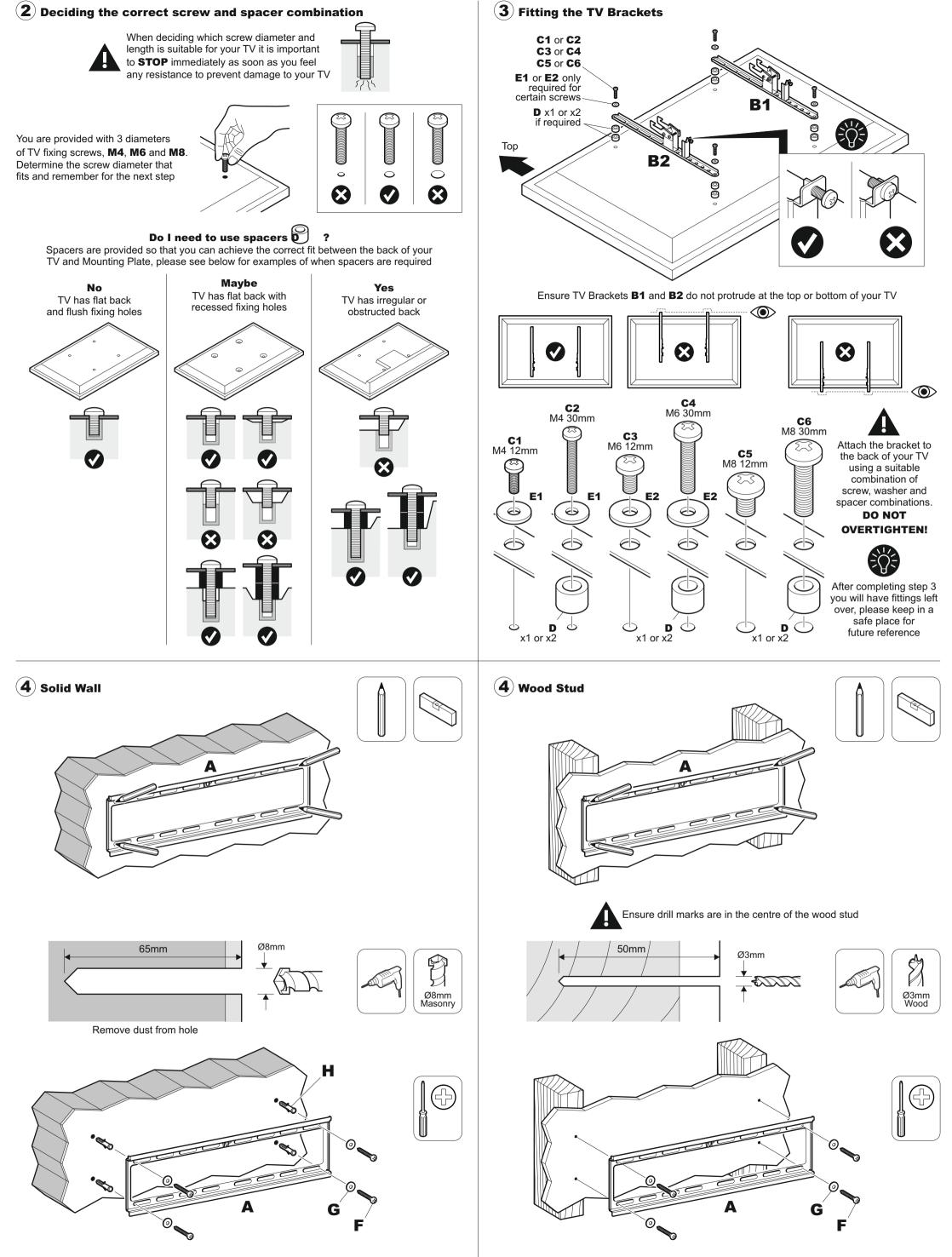
Read the operating instructions and keep them in a safe place. If you have any questions about this product or issues with installation contact the help line before returning this product to the store.

Help Line: 0333 320 8027

Monday - Thursday 08:30 - 17:00 Friday 08:30 - 16:00 Calls charged at local rate



75 x 75mm, 100 x 100mm 100 x 200mm, 200 x 100mm 200 x 200mm, 300 x 300mm 400 x 200mm, 400 x 400mm

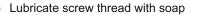




Do not use H wall plugs in wood stud



Tighten with hand tools only



Tighten with hand tools only



Lubricate screw thread with soap