



Read through <u>ALL</u> instructions before commencing assembly. If you have any questions about this product or issues with assembly contact the customer help line before returning this product to the store.



### **IMPORTANT INFORMATION!**

We advise that before starting the assembly of this product that you familiarise yourself with the instructions and the parts list in this leaflet.

### Do not's

Do not over tighten any part of this assembly

**Do not** place hot or cold objects on to or close to any glass surface unless the object is sufficiently insulated to prevent contact.

**Do not** strike the glass with hard or pointed items.

**Do not** sit or stand upon horizontal glass surfaces.

**Do not** use washing powders or other substances containing abrasives when cleaning the glass surfaces as these may scratch the glass.

#### Do's

**Do** use a damp cloth with diluted washing up liquid for cleaning the glass surfaces.

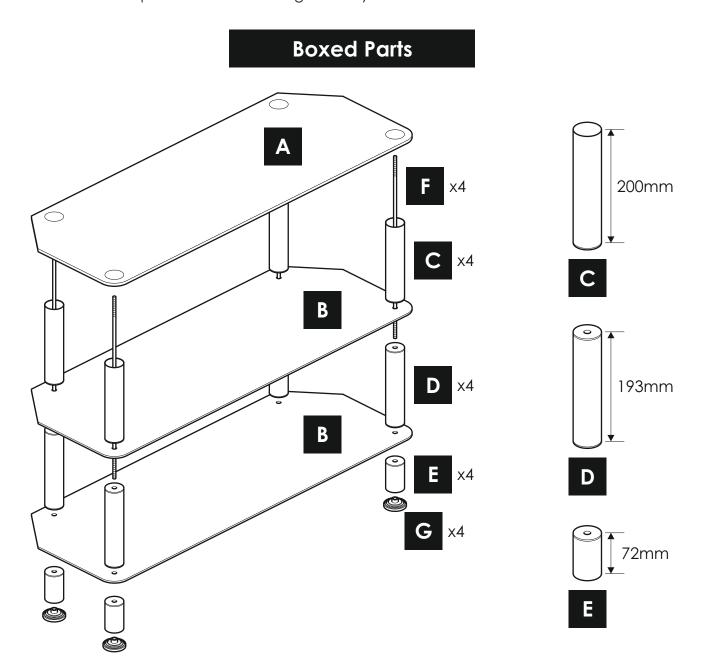
## Maximum TV size and weight capacity

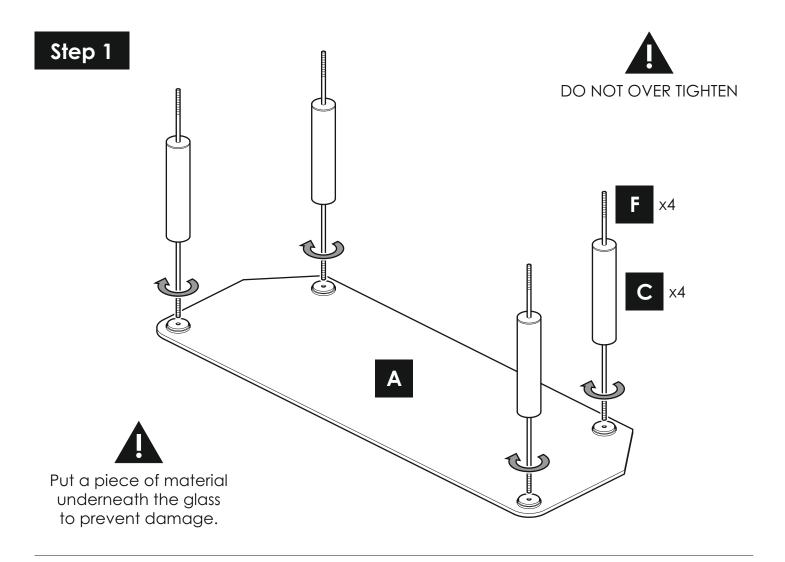
The maximum TV size for this stand is 55" / 140cms.

TV weight must not exceed 99lbs / 45kgs.

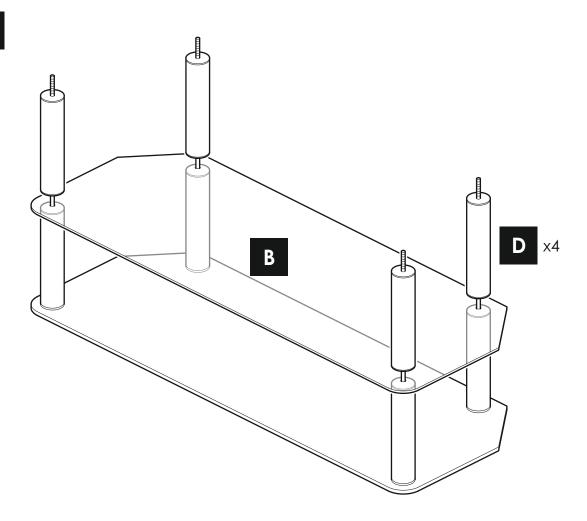
The maximum load for the middle and bottom shelves is 44lbs / 20kgs each.

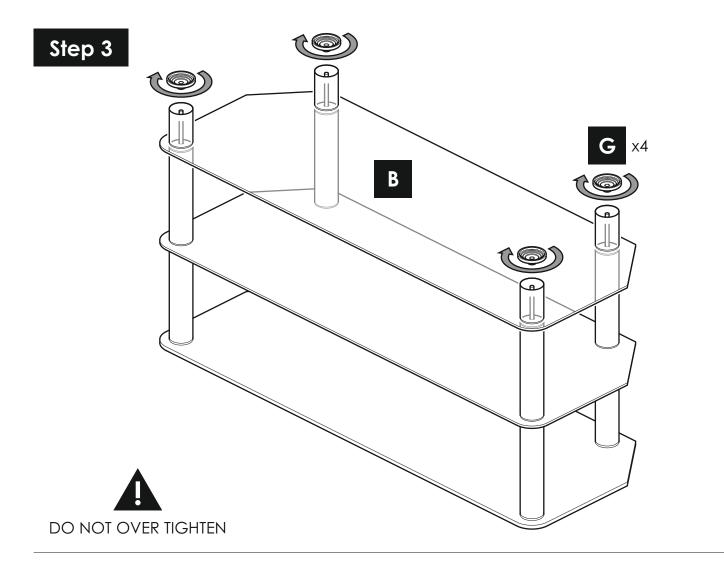
**WARNING** Wherever possible distribute weight evenly.





# Step 2





# Step 4

